SECURITIES AND EXCHANGE COMMISSION

FORM 497K

Summary Prospectus for certain open-end management investment companies filed pursuant to Securities Act Rule 497(K)

Filing Date: **2013-01-28 SEC Accession No.** 0001193125-13-026154

(HTML Version on secdatabase.com)

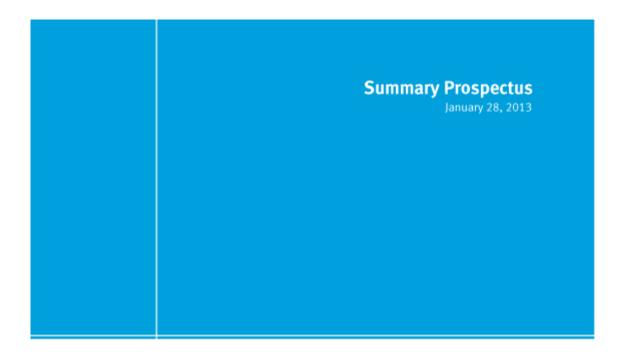
FILER

BARON INVESTMENT FUNDS TRUST (f/k/a BARON ASSET FUND)

CIK:810902| IRS No.: 136891420 | State of Incorp.:MA | Fiscal Year End: 0930


Type: 497K | Act: 33 | File No.: 033-12112 | Film No.: 13552006

Mailing Address 767 FIFTH AVE 49TH FL NEW YORK NY 10153 Business Address 767 FIFTH AVE 49TH FL NEW YORK NY 10153 2125832000



Retail Shares: BFTHX

Institutional Shares: BFTIX



Investment Goal

The investment goal of Baron Fifth Avenue Growth Fund (the "Fund") is capital appreciation through investments primarily in securities of large-sized growth companies.

Fees and Expenses of the Fund

The table below describes the fees and expenses that you would pay if you bought and held shares of the Fund.

Annual Fund Operating Expenses

(Expenses that you pay each year as a percentage of the value of your investment)

					Total		
					Annual		
					Fund		
			Total		Operating		
Distribution			Annual		Expenses		
			Fund		After		
Management	Management	Management	(12b-1)	Other	Operating	Expense	Expense
Fee	Fee	Expenses	Expenses Expenses	Waivers	Waivers ²		
0.90%	0.25%	0.40%	1.55%	(0.25%)	1.30%		
	9	Management (12b-1)	Management (12b-1) Other	Annual Distribution Fund Management (12b-1) Other Operating	Annual Distribution Fund Management (12b-1) Other Operating Expense		

Estimated based on the fiscal year ended September 30, 2012.

Example

This example is intended to help you compare the cost of investing in the Fund with the cost of investing in other mutual funds. The example assumes that you invest \$10,000 in the Fund for the time periods indicated and then redeem all of your shares. The example also assumes that your investment has a 5% return each year and that the Fund's operating expenses remain the same at 1.30% for the Retail Shares and 1.05% for the Institutional Shares. Although your actual costs may be higher or lower, based on these assumptions your costs would be:

YEAR	1	3	5	10
BARON FIFTH AVENUE GROWTH FUND				
Retail Shares	\$132	\$412	\$713	\$1,568
Institutional Shares	\$107	\$334	\$579	\$1,283

l www.BaronFunds.com

BAMCO, Inc. ("BAMCO" or the "Adviser") has agreed that for so long as it serves as the Adviser to the Fund, it will reimburse certain expenses of the Fund, limiting net annual operating expenses (expenses such as portfolio transaction costs, interest, dividend and extraordinary expenses are not subject to the operating expense limitation) to 1.30% of average daily net assets of Retail Shares and 1.05% of average daily net assets of Institutional Shares.

Portfolio Turnover. The Fund pays transaction costs, such as commissions, when it buys and sells securities (or "turns over" its portfolio). A higher portfolio turnover rate may indicate higher transaction costs and may result in higher taxes for Fund shareholders. These costs, which are not reflected in Annual Fund Operating Expenses or in the example, affect the Fund's performance. During the most recent fiscal year ended September 30, 2012, the Fund's portfolio turnover rate was 79.07% of the average value of its portfolio.

Investments, Risks, and Performance

Principal Investment Strategies of the Fund

The Fund invests primarily in equity securities in the form of common stock of large-sized growth companies with market capitalizations of more than \$5 billion at the time of purchase selected for their capital appreciation potential. The Fund seeks to purchase securities that the Adviser expects could increase in value 100% within five years. The Adviser selects securities that it believes have favorable price-to-value characteristics, are well managed, have significant long term growth prospects and have significant barriers to competition. Of course, there can be no guarantee that the Adviser will be successful in achieving the Fund's investment goals.

Principal Risks of Investing in the Fund

General Stock Market. Investing in the stock market is risky because securities fluctuate in value. These fluctuations may be due to political, economic or general market circumstances. Other factors may affect a single company or industry but not the broader market. Because the values of securities fluctuate, when you sell your investment in the Fund, you may lose money. Current and future portfolio holdings in the Fund are subject to risk.

Growth Investing. Growth stocks can react differently to issuer, political, market and economic developments than the market as a whole and other types of stocks. Growth stocks tend to be more expensive relative to their earnings or assets compared to other types of stocks. As a result, growth stocks tend to be sensitive to changes in their earnings and more volatile than other types of stocks.

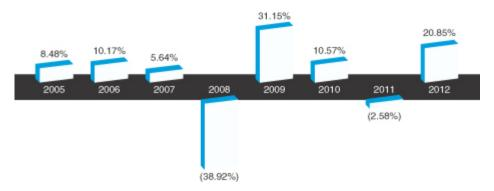
Performance

The following bar chart and table provide some indication of the risks of investing in the Fund (Retail Shares) by showing changes in the Fund's performance from year to year and by showing how the Fund's average annual returns for 1, 5 and 10 years compare with those of a broad measure of market performance. The Fund's past performance (before and after taxes) is not necessarily an indication of how the Fund

I-800-99BARON 2

will perform in the future. Updated performance information is available online at www.BaronFunds.com/performance or by calling 1-800-99BARON (1-800-992-2766).

Year by Year Total Return (%) as of December 31 of Each Year (Retail Shares)



Best Quarter: 03/31/12: 22.69% Worst Quarter: 12/31/08: (25.16%)

Average Annual Total Returns (for periods ended 12/31/12)

The table below shows the Fund's Retail Shares' annual returns and long-term performance (before and after taxes) and the change in value of broad-based market indexes over various periods ended December 31, 2012. The table also shows the average annual returns of the Fund's Institutional Shares, but it does not show after-tax returns.

After-tax returns are calculated using the highest individual federal marginal income tax rate in effect at the time of each distribution and assumed sale, but they do not include the impact of state and local taxes.

Your actual after-tax returns depend on your own tax situation and may differ from those shown. After-tax returns reflect past tax effects and are not predictive of future tax effects. After-tax returns are not relevant to investors who hold their Fund's shares in a tax-deferred account (including a 401(k) or IRA or Coverdell account), or to investors that are tax-exempt.

3 www.BaronFunds.com

Average Annual Total Returns for the periods ended December 31, 2012

	1 year	5 years	10 years	Since Inception
BARON FIFTH AVENUE GROWTH FUND				
Retail Shares				
(Inception date: 04-30-04)				
Return before taxes	20.85%	0.84%	N/A	4.33%
Return after taxes on distributions	20.85%	0.52%	N/A	3.99%
Return after taxes on distributions and sale of Fund shares	13.56%	0.60%	N/A	3.69%
Institutional Shares*				
(Inception date: 05-29-09)				
Return before taxes	21.20%	1.02%	N/A	4.44%
S&P 500 Index (reflects no deduction for fees, expenses or taxes)	16.00%	1.66%	N/A	5.12%
Russell 1000® Growth Index (reflects no deduction for fees, expenses or taxes)	15.26%	3.12%	N/A	5.56%

^{*} Performance of the Institutional Shares prior to May 29, 2009 is based on the performance of the Retail Shares, which have a distribution fee. The Institutional Shares do not have a distribution fee. If the annual returns for the Institutional Shares did not reflect this fee, the returns would be higher.

The S&P 500 Index is an unmanaged index of larger-cap companies. The Russell 1000® Growth Index is an unmanaged index of larger-cap growth companies.

Management

Investment Adviser. BAMCO is the investment adviser of the Fund.

Portfolio Manager. Alex Umansky has been the portfolio manager of the Fund since November 1, 2011.

Purchase and Sale of Fund Shares

Shares may be purchased only on days that the New York Stock Exchange is open for trading.

	Minimum Initial Investment	Subsequent Investments
Retail Shares	\$2,000	No Minimum
Baron Automatic Investment Plan	\$500	\$50 per month
Baron Funds® website purchases	\$2,000	\$10
Institutional Shares	\$1,000,000	No Minimum
Baron Funds® website purchases	You may not make an initial purcha	ase
	through the Baron Funds® website.	. Up to \$25,000

-800-99BARON 4

You Can Purchase or Redeem Shares By:

- 1. Mailing a request to Baron Funds[®], P.O. Box 219946, Kansas City, MO 64121-9946 or by overnight mail to: Baron Funds[®], 430 West 7th Street, Kansas City, MO 64105-1514;
- 2. Wire (Purchase Only);
- 3. Calling 1-800-442-3814;
- 4. Visiting the Baron Funds® website www.BaronFunds.com; or
- 5. Through a broker, dealer or other financial intermediary that may charge you a fee.

The Fund is not for short-term traders who intend to purchase and then sell their Fund shares within a 90 day period. If the Adviser reasonably believes that a person is not a long-term investor, it will attempt to prohibit that person from making additional investments in the Fund.

Tax Information

Distributions of the Fund's net investment income (other than "qualified dividend income") and distributions of net short-term capital gains will be taxable to you as ordinary income. Distributions of the Fund's net capital gains reported as capital gain dividends by the Fund will be taxable to you as long-term capital gains, regardless of the length of time you have held shares of the Fund.

Financial Intermediary Compensation

If you purchase shares of the Fund through a broker, dealer or other financial intermediary (such as a bank or financial adviser), the Fund, its Distributor, its Adviser or their affiliates may pay the intermediary for the sale of Fund shares and related services. These payments may create a conflict of interest by influencing the broker, dealer or other financial intermediary, including your salesperson, to recommend the Fund over another investment. Ask your salesperson or visit your financial intermediary's website for more information.

Notes



JAN13